

UPFIT GUIDE





HELPING MOBILE TECHNICIANS WORK MORE EFFECTIVELY BY PROVIDING ORGANIZED STORAGE SOLUTIONS

AT RANGER DESIGN, WE BELIEVE MORE IS POSSIBLE.

We believe work vehicles and the technicians that drive them can become more organized, more efficient, more productive and more profitable. At Ranger Design we're committed to bringing you the products and services that make that possible.

More means helping you choose the right work van for your application, as well as giving you engineering support and expert advice to help design the most efficient work space in your new vehicle.

More also means getting that new van outfitted and on the road faster, so you can start using it for the reason you bought it.

We're committed to bringing you more, because we believe more is possible.





















Over 350 Distributors Across the Continent

Buy Ranger Design Quickship service is available through your local distributor. rangerdesign.com/find-dealer

Lead Time Quickship orders placed with Ranger Design before 1PM EST, will ship from our factory in the next business day.



All products shown in this upfit guide are available on Quickship

HOW TO USE THE LAYOUT GUIDE

INSIDE ROOF HEIGHT

To determine the maximum shelf height that can be used in the van.

PARTITION DEPTH

This indicates the space taken up by our partition for this vehicle. Please note that this measurement is determined by the partition that encroaches the most. Some partitions may take up less space. Take note that this measurement may not necessarily be on the floor.

DOOR OPENING

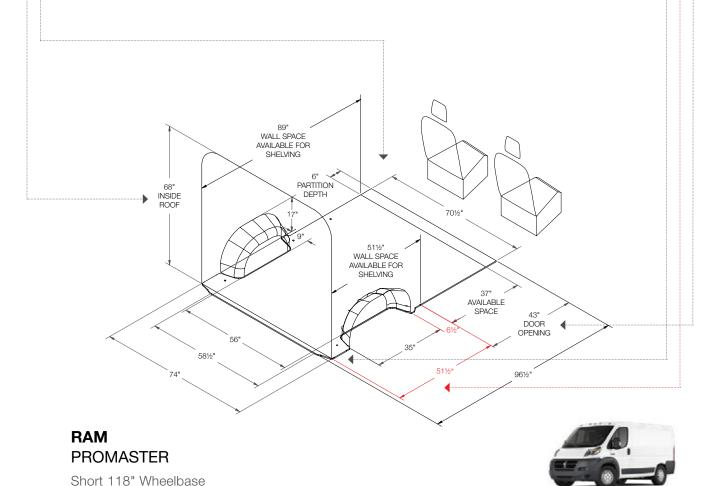
To determine where shelving will land in relation to the door opening. Use this measurement to determine the space available for drawer units.

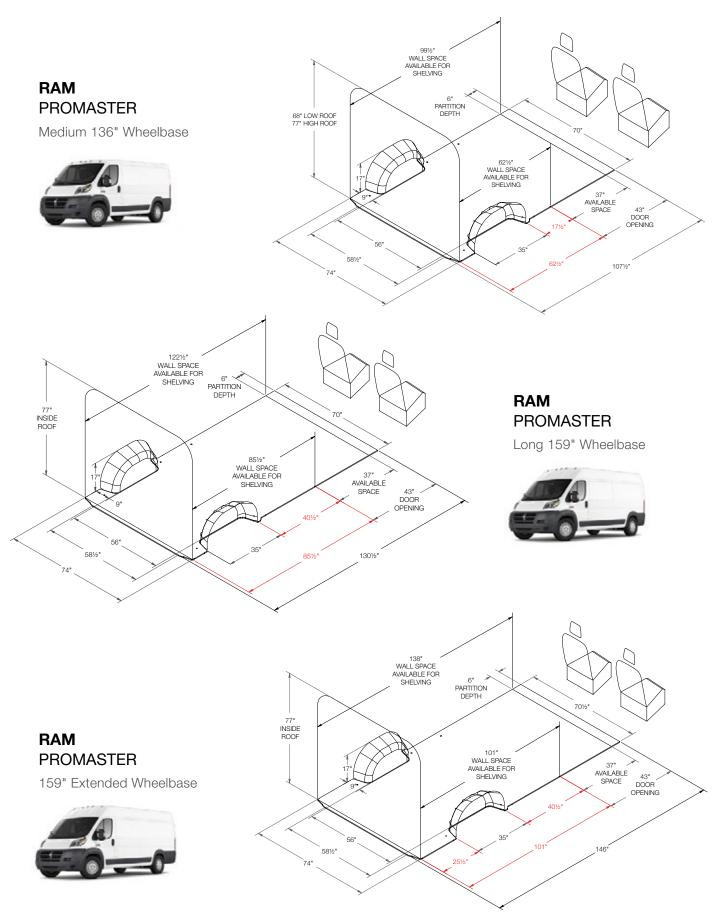
DIMENSIONS IN RED

These dimensions indicate unique measurements for each wheelbase. Use red dimensions to determine the exact wheelbase of your van.

FLOOR SPACE

This area is usable floor space but due to curvature of the van there may not be the same available area at the roof. Please measure actual van for specific measurement at roof.





RPS-10
118" OR 136" WHEELBASE



> Low or High Roof

Qty	Part #	Description
1	6070	6" Hook, 3" opening, painted
1	C20-X	Straight steel partition with perforated window, no access
1	N5-RS48-4	Steel shelving unit for high roof van, 14" D × 48" W × 62" H
1	N5-RS72-4	Steel shelving unit for high roof van, 14" D × 72" W × 62" H





RPL-10 159" OR 159" EXTENDED WHEELBASE

Qty	Part #	Description
1	6070	6" Hook, 3" opening, painted
1	C20-X	Straight steel partition with perforated window, no access
1	N5-RS60-4	Steel shelving unit for high roof van, 14" D \times 60" W \times 62" H
1	N5-RS96-4	Steel shelving unit for high roof van, 14" D \times 96" W \times 62" H







6070

6" Hook, 3" opening, painted

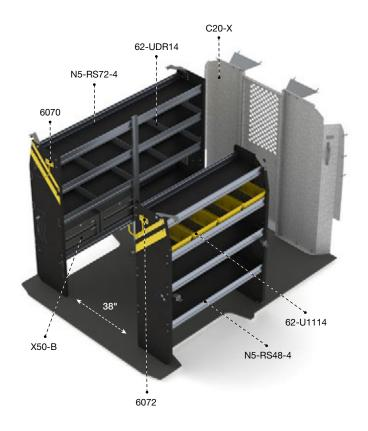


RPS-16 118" OR 136" WHEELBASE



> Low or High Roof

Qty	Part #	Description
1	6070	6" Hook, 3" opening, painted
1	6072	8" Swivel hook, 4" opening, painted
4	62-U1114	14" Deep plastic bin
2	62-UDR14	Set of 5 dividers for a 14" shelf
1	C20-X	Straight steel partition with perforated window, no access
1	N5-RS48-4	Steel shelving unit for high roof van, 14" D \times 48" W \times 62" H
1	N5-RS72-4	Steel shelving unit for high roof van, 14" D × 72" W × 62" H
2	X50-B	Compact 2-drawer unit



62-UDR14 N5-RS96-4 6070 62-U1114 N5-RS60-4

RPL-16

159" OR 159" EXTENDED WHEELBASE

Qty	Part #	Description
1	6070	6" Hook, 3" opening, painted
1	6072	8" Swivel hook, 4" opening, painted
5	62-U1114	14" Deep plastic bin
2	62-UDR14	Set of 5 dividers for a 14" shelf
1	C20-X	Straight steel partition with perforated window, no access
1	N5-RS60-4	Steel shelving unit for high roof van, 14" D \times 60" W \times 62" H
1	N5-RS96-4	Steel shelving unit for high roof van, 14" D \times 96" W \times 62" H
2	X50-B	Compact 2-drawer unit







6072

8" Swivel hook, 4" opening, painted



X50-B

2 Drawer cabinet



62-U1114

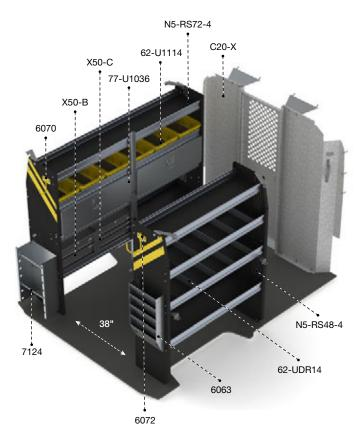
14" Deep plastic bin with a center divider

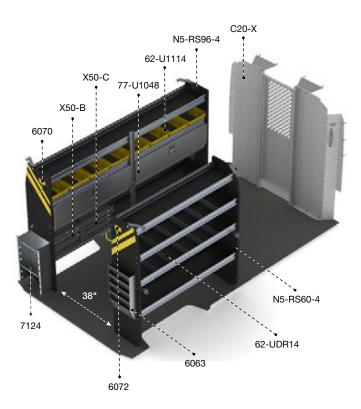
RPS-11 118" OR 136" WHEELBASE



> Low or High Roof

Qty	Part #	Description
1	6063	Paper holder, extra deep, 5 slots
1	6070	6" Hook, 3" opening, painted
1	6072	8" Swivel hook, 4" opening, painted
6	62-U1114	14" Deep plastic bin
2	62-UDR14	Set of 5 dividers for a 14" shelf
1	7124	Reel holder with two 5/8" diameter rods
2	77-U1036	Adjustable shelving door unit - 33" W - for 36" & 72"shelves
1	C20-X	Straight steel partition with perforated window, no access
1	N5-RS48-4	Steel shelving unit for high roof van, 14" D \times 48" W \times 62" H
1	N5-RS72-4	Steel shelving unit for high roof van, 14" D \times 72" W \times 62" H
1	X50-B	Compact 2-drawer unit
1	X50-C	Compact 3-drawer unit





RPL-11

159" OR 159" EXTENDED WHEELBASE

Qty	Part #	Description
1	6063	Paper holder, extra deep, 5 slots
1	6070	6" Hook, 3" opening, painted
1	6072	8" Swivel hook, 4" opening, painted
8	62-U1114	14" Deep plastic bin
2	62-UDR14	Set of 5 dividers for a 14" shelf
1	7124	Reel holder with two 5/8" diameter rods
2	77-U1048	Adjustable shelving door unit - 45" W - for 48" & 96"shelves
1	C20-X	Straight steel partition with perforated window, no access
1	N5-RS60-4	Steel shelving unit for high roof van, 14" D \times 60" W \times 62" H
1	N5-RS96-4	Steel shelving unit for high roof van, 14" D \times 96" W \times 62" H
1	X50-B	Compact 2-drawer unit
1	X50-C	Compact 3-drawer unit





RPS-11



62-U1110, 62-U1112, 62-U1114

Plastic bins with a center divider Available in 10", 12" or 14" depths



62-U1212

2 Cross dividers for bin Fits all size bins



77-U1042

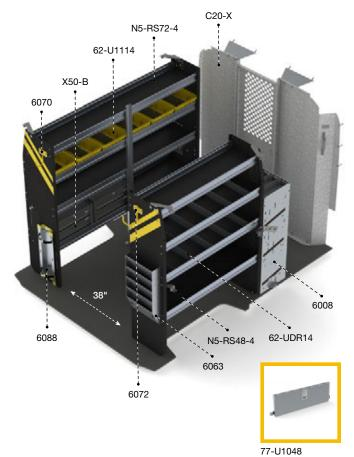
Adjustable shelving door unit 39" wide for a 84" shelf

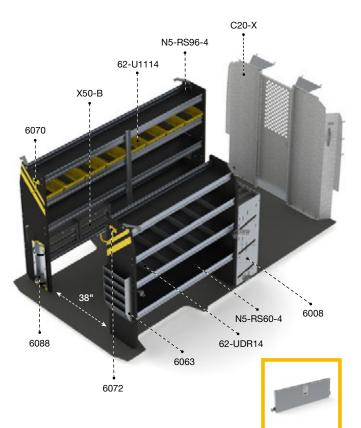
RPS-12118" OR 136" WHEELBASE



> Low or High Roof

Qty	Part #	Description
1	6008	3 Tier refrigerant rack for large bottles
1	6063	Paper holder, extra deep, 5 slots
1	6070	6" Hook, 3" opening, painted
1	6072	8" Swivel hook, 4" opening, painted
1	6088	Large aluminum bottle holder, with two black nylon straps
6	62-U1114	14" Deep plastic bin
2	62-UDR14	Set of 5 dividers for a 14" shelf
1	77-U1048	Adjustable shelving door unit - 45" W - for 48" & 96"shelves
1	C20-X	Straight steel partition with perforated window, no access
1	N5-RS48-4	Steel shelving unit for high roof van, 14" D \times 48" W \times 62" H
1	N5-RS72-4	Steel shelving unit for high roof van, 14" D \times 72" W \times 62" H
2	X50-B	Compact 2-drawer unit





77-U1060

RPL-12

159" OR 159" EXTENDED WHEELBASE

Qty	Part #	Description
1	6008	3 Tier refrigerant rack for large bottles
1	6063	Paper holder, extra deep, 5 slots
1	6070	6" Hook, 3" opening, painted
1	6072	8" Swivel hook, 4" opening, painted
1	6088	Large aluminum bottle holder, with two black nylon straps
	62-U1114	14" Deep plastic bin
2	62-UDR14	Set of 5 dividers for a 14" shelf
1	77-U1060	Adjustable shelving door unit - 57" W - for 60" shelves
1	C20-X	Straight steel partition with perforated window, no access
1	N5-RS60-4	Steel shelving unit for high roof van, 14" D \times 60" W \times 62" H
1	N5-RS96-4	Steel shelving unit for high roof van, 14" D \times 96" W \times 62" H
2	X50-B	Compact 2-drawer unit







62-UDR14

Set of 5 dividers for a 14" shelf



6088

Large aluminum bottle holder, with two black nylon straps



6008

3 Tier refrigerant rack for large bottles

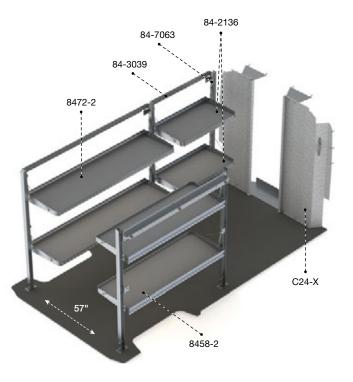
RPS-19
118" OR 136" WHEELBASE



> Low or High Roof

Qty	Part #	Description
1	8448-2	Fold-away shelving unit, 2 levels, 21" D \times 55" W \times 63.5" H
1	8472-2	Fold-away shelving unit, 2 levels, 21" D \times 79" W \times 63.5" H
1	C24-X	Straight walk through steel partition





RPL-19

159" OR 159" EXTENDED WHEELBASE

Qty	Part #	Description
2	84-2136	Fold-away shelf tray with gas shocks and hardware 21" D \times 36" W
1	84-3039	Mounting bar assembly, fold-away shelving 36"
1	84-7063	Post assembly for fold-away shelving, 63.5" H
1	8458-2	Fold-away shelving unit, 2 levels, 21" D \times 65" W \times 63.5" H
1	8472-2	Fold-away shelving unit, 2 levels, 21" D × 79" W × 63.5" H
1	C24-X	Straight walk through steel partition





YOUR PERSONAL SPACE

Our fold-away shelves are designed to give you the ultimate in cargo flexibility

- Flexible
- Easy to use
- > Tough



THE BENEFITS OF ALUMINUM

Weight saving equipment reduces total cost of ownership



Optimize fuel economy by decreasing overall van mass



Reduce vehicule maintenance and repairs caused by weight overload



Increase payload without sacrificing quality – it's a benefit offered only by aluminum

Did you know that for every 100 lbs reduction, you increase fuel economy by 1%? www.fueleconomy.gov

Ranger Design is the leader for aluminum upfits in North America

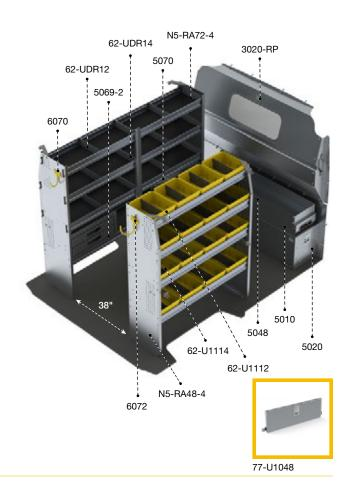


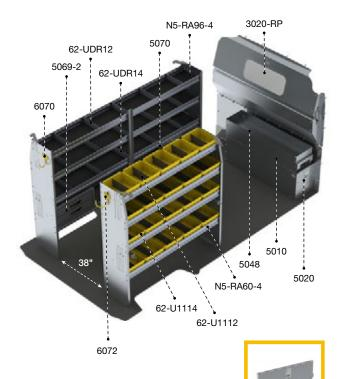
RPS-27118" OR 136" WHEELBASE



> Low or High Roof

Qty	Part #	Description
1	3020-RP	Countoured safety partition with tempered glass window
1	5010	Partslider 48" D
1	5020	Tool drawer 48" D × 14" W × 16" H
1	5048	Top edge
1	5069-2	2 Drawer cabinet
2	5070	Partskeeper carry case with holder
1	6070	6" Hook, 3" opening, painted
1	6072	8" Swivel hook, 4" opening, painted
4	62-U1112	12" Deep plastic bin
12	62-U1114	14" Deep plastic bin
1	62-UDR12	Set of 5 dividers for a 12" shelf
2	62-UDR14	Set of 5 dividers for a 14" shelf
1	77-U1048	Adjustable shelving door unit - 45" W - for 48" & 96"shelves
1	N5-RA48-4	Aluminum shelving unit for high roof van, 14" D \times 48" W \times 62" H
1	N5-RA72-4	Aluminum shelving unit for high roof van, 14" D \times 72" W \times 62" H





77-U1060

RPL-27

159" OR 159" EXTENDED WHEELBASE

Qty	Part #	Description
1	3020-RP	Countoured safety partition with tempered glass window
1	5010	Partslider 48" D
1	5020	Tool drawer 48" D \times 14" W \times 16" H
1	5048	Top edge
1	5069-2	2 Drawer cabinet
2	5070	Partskeeper carry case with holder
1	6070	6" Hook, 3" opening, painted
1	6072	8" Swivel hook, 4" opening, painted
5	62-U1112	12" deep plastic bin
15	62-U1114	14" deep plastic bin
1	62-UDR12	Set of 5 dividers for a 12" Shelf
2	62-UDR14	Set of 5 dividers for a 14" Shelf
1	77-U1060	Adjustable shelving door unit - 57" W - for 60" shelves
1	N5-RA60-4	Aluminum Shelving Unit for High Roof Van, 14" D \times 60" W \times 62" H
1	N5-RA96-4	Aluminum Shelving Unit for High Roof Van, 14" D \times 96" W \times 62" H





AN ERGONOMIC SOLUTION TO STORAGE

Ranger Design tool drawers offer:

- Accessibility
- Organization
- Security
- Lockable


5020 Tool drawer mounted with a **5010** Partslider drawer and **5048** Top edge.




LOOR

IT'S MORE THAN A FLOOR!


With incorporated mounting tracks for easy install for most Ranger Design products.




6540-PSProMaster 118" Floor



6540-PMProMaster 136" Floor



6540-PLProMaster 159" Floor



6540-PXProMaster 159" Ext. Floor



ACCESSORIES



5070

Partskeeper carry case with holder, universal



6010

Two level adjustable bottle holder



6041

Locking cabinet



6050

Flettner vent, rotary design





6057

Can holder



6063

Paper holder, extra deep, 5 slots



6068

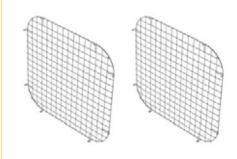
Hard hat holder, painted wire

ACCESSORIES




6082

Triangle kit with aluminum holder



6119

Set of 2 rear window grills



6118

Window grill, passenger side sliding door (Does not fit in the 118" wheelbase)



62-U1110, 62-U1112, 62-U1114

10", 12" or 14" Deep plastic bin All bins come with a center divider



62-U1212

2 Cross dividers for plastic bins Fits all size bins



62-UDR10, 62-UDR12, 62-UDR14

Set of 5 dividers for a 10", 12" or 14" shelf



7124

Reel holder with two 5/8" diameter rods



6254

Seat covers

ENHANCE YOUR VEHICLE WITH CUSTOM SEAT COVERS

- > Machine wash and dryer safe
- > No interference with factory seat functions (heating, cooling or air bag)
 - Tight custom fit for each vehicle, guaranteed to stay in place
- > Puncture resistant to prevent seat damage



Aluminum				
		(-)	₽ >	Ħ
2 Bars	1510-PH	118", 136", 159", 159" Ext	Standard, High	
3 Bars	1510-PH3	118", 136", 159", 159" Ext	Standard, High	



Max Rack

Aluminum				
		€->	€ ->	Ħ
Single side ladder rack	1820-PHS	118"	Standard	28 ft
	1820-PHM	136"	Standard, High	32 ft
	1820-PHL	159"	High	32 ft
	1820-PHX	159" Ext	High	32 ft
Double side ladder rack	1830-PHS	118"	Standard	28 ft
	1830-PHM	136"	Standard, High	32 ft
	1830-PHL	159"	High	32 ft
	1830-PHX	159" Ext	High	32 ft



Double clamp ladder rack

Aluminum	1			
		€	₹ >	Ħ
2 Bars	1530-PHS	118"	Standard	28 ft
	1530-PHM	136"	Standard, High	32 ft
	1530-PHL	159"	High	32 ft
	1530-PHX	159" Ext	High	32 ft
3 Bars	1530-PH3S	118"	Standard	28 ft
	1530-PH3M	136"	Standard, High	32 ft
	1530-PH3L	159"	High	32 ft
	1530-PH3X	159" Ext	High	32 ft



Turn-Key Fleet Services



Ship Through or Local Installation Across North America for all Types of Cargo Vans

We are pleased to offer efficient, personalized service and to answer all questions regarding:

1. Analysis

- > Cargo Needs Analysis
- > Custom 3D CAD Layouts
- > Hands-on Equipment Demo

2. Testing

- > Test Fitting
- > Pilot Build and Review
- > Optimize Package Based on Technician Feedback

3. Delivery

- > Delivery, Production and Installation Planning and Scheduling
- > Vehicle Status Tracking

4. Service

- > Dedicated Fleet Account Management Team
- > 350 Ranger Distributor Service Support Network
- > Live Customer Service





CUSTOMER SERVICE

cs@rangerdesign.com 1-800-565-5321

rangerdesign.com

THE PERFECT FIT

FOR YOUR TOUGHEST JOBS

