

# UPFIT GUIDE





# HELPING MOBILE TECHNICIANS WORK MORE EFFECTIVELY BY PROVIDING ORGANIZED STORAGE SOLUTIONS

# AT RANGER DESIGN, WE BELIEVE MORE IS POSSIBLE.

We believe work vehicles and the technicians that drive them can become more organized, more efficient, more productive and more profitable. At Ranger Design we're committed to bringing you the products and services that make that possible.

More means helping you choose the right work van for your application, as well as giving you engineering support and expert advice to help design the most efficient work space in your new vehicle.

More also means getting that new van outfitted and on the road faster, so you can start using it for the reason you bought it.

We're committed to bringing you more, because we believe more is possible.





















# **Over 350 Distributors Across the Continent**

Buy Ranger Design Quickship service is available through your local distributor. rangerdesign.com/find-dealer

Lead Time Quickship orders placed with Ranger Design before 1PM EST, will ship from our factory in the next business day.



All products shown in this upfit guide are available on Quickship

# HOW TO USE THE LAYOUT GUIDE

### **INSIDE ROOF HEIGHT**

To determine the maximum shelf height that can be used in the van.

### **PARTITION DEPTH**

This indicates the space taken up by our partition for this vehicle. Please note that this measurement is determined by the partition that encroaches the most. Some partitions may take up less space. Take note that this measurement may not necessarily be on the floor.

### DOOR OPENING

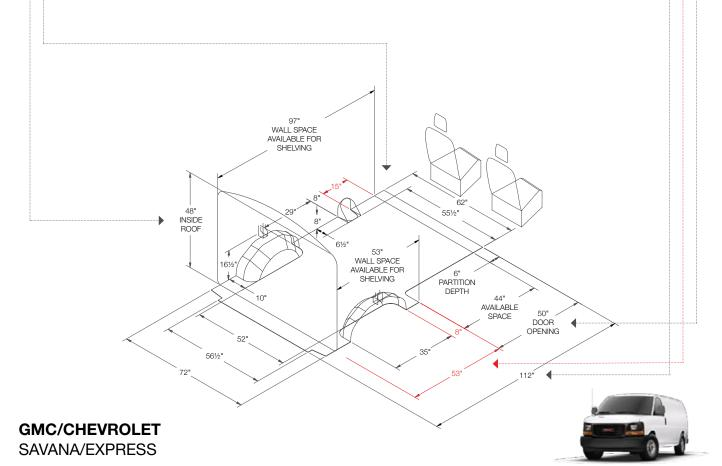
To determine where shelving will land in relation to the door opening. Use this measurement to determine the space available for drawer units.

### **DIMENSIONS IN RED**

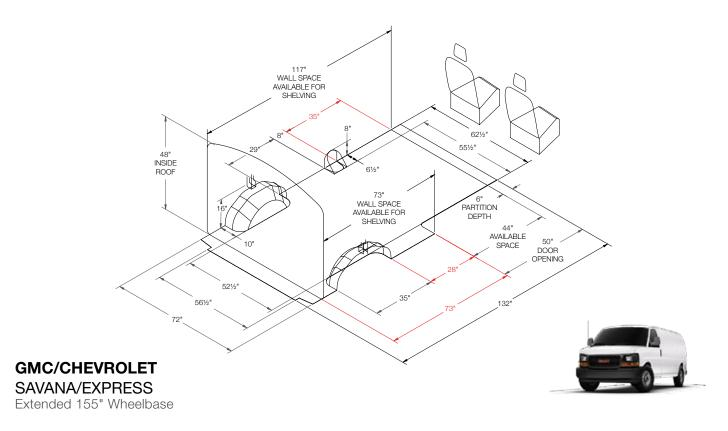
These dimensions indicate unique measurements for each wheelbase. Use red dimensions to determine the exact wheelbase of your van.

### FLOOR SPACE

This area is usable floor space but due to curvature of the van there may not be the same available area at the roof. Please measure actual van for specific measurement at roof.



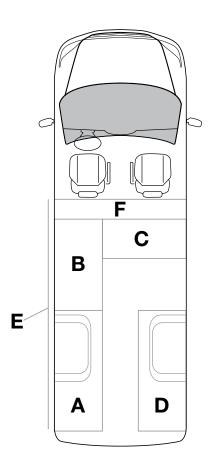
Regular 135" Wheelbase



# **Storage zones**



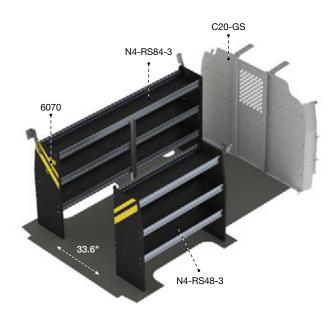
- A Driver Side Rear
- **B**-Driver Side Front
- C Partition and Slide Door
- **D**-Passenger Side
- E-Roof
- F-Partition

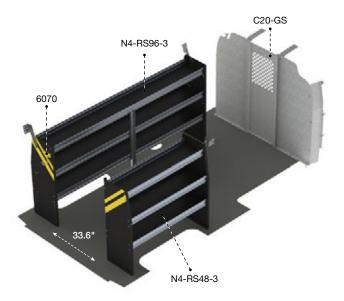




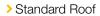
> Standard Roof

Qty	Part #	Description
1	6070	6" Hook, 3" opening, painted
1	C20-GS	Straight steel partition with perforated window, no access
1	N4-RS48-3	Steel shelving unit for low roof van 14" D x 48" W x 44.5" H
1	N4-RS84-3	Steel shelving unit for low roof van 14" D x 84" W x 44.5" H





GSL-10 155" WHEELBASE






Qty	Part #	Description
1	6070	6" Hook, 3" opening, painted
1	C20-GS	Straight steel partition with perforated window, no access
1	N4-RS48-3	Steel shelving unit for low roof van 14" D x 48" W x 44.5" H
1	N4-RS96-3	Steel shelving unit for low roof van 14" D x 96" W x 44.5" H





# 6070

6" Hook, 3" opening, painted

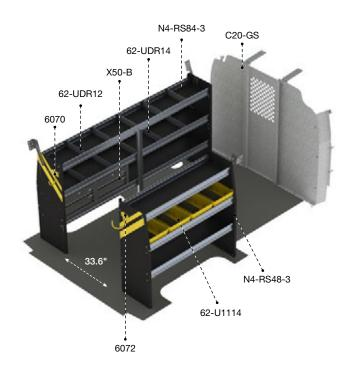


# GSR-16 135" WHEELBASE



> Standard Roof

Qty	Part #	Description
1	6070	6" Hook, 3" opening, painted
1	6072	8" Swivel hook, 4" opening, painted
4	62-U1114	14" deep plastic bin
1	62-UDR12	Set of 5 dividers for a 12" Shelf
1	62-UDR14	Set of 5 dividers for a 14" Shelf
1	C20-GS	Straight steel partition with perforated window, no access
1	N4-RS48-3	Steel shelving unit for low roof van 14" D x 48" W x 44.5" H
1	N4-RS84-3	Steel shelving unit for low roof van 14" D x 84" W x 44.5" H
2	X50-B	Compact 2-drawer unit



# N4-RS96-3 62-UDR14 X50-B 62-UDR12 6070 N4-RS48-3 62-U1114

# GSL-16 155" WHEELBASE



> Standard Roof

Qty	Part #	Description
1	6070	6" Hook, 3" opening, painted
1	6072	8" Swivel hook, 4" opening, painted
4	62-U1114	14" deep plastic bin
1	62-UDR12	Set of 5 dividers for a 12" Shelf
1	62-UDR14	Set of 5 dividers for a 14" Shelf
1	C20-GS	Straight steel partition with perforated window, no access
1	N4-RS48-3	Steel shelving unit for low roof van 14" D x 48" W x 44.5" H
1	N4-RS96-3	Steel shelving unit for low roof van 14" D x 96" W x 44.5" H
2	X50-B	Compact 2-drawer unit





# 6072

8" Swivel hook, 4" opening, painted



### X50-B

2 Drawer cabinet



### 62-U1114

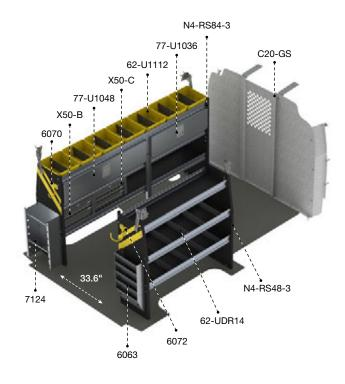
14" Deep plastic bin with a center divider

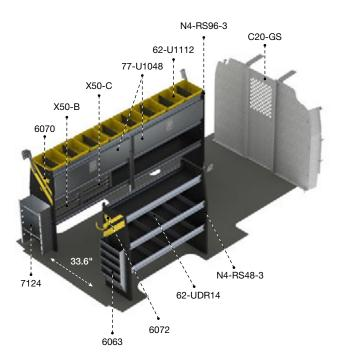
# GSR-11 135" WHEELBASE



> Standard Roof

Qty	Part #	Description
1	6063	Paper holder, extra deep, 5 slots
1	6070	6" Hook, 3" opening, painted
1	6072	8" Swivel hook, 4" opening, painted
1	7124	Reel holder with two 5/8" diameter rods
7	62-U1112	12" deep plastic bin
1	62-UDR14	Set of 5 dividers for a 14" Shelf
1	77-U1036	Adjustable shelving door unit - 33" W - for 36" & 72" shelves
1	77-U1048	Adjustable shelving door unit - 45" W - for 48" & 96" shelves
1	C20-GS	Straight steel partition with perforated window, no access
1	N4-RS48-3	Steel shelving unit for low roof van 14" D x 48" W x 44.5" H
1	N4-RS84-3	Steel shelving unit for low roof van 14" D x 84" W x 44.5" H
1	X50-B	Compact 2-drawer unit
1	X50-C	Compact 3-drawer unit





# GSL-11 155" WHEELBASE



> Standard Roof

Qty	Part #	Description
1	6063	Paper holder, extra deep, 5 slots
1	6070	6" Hook, 3" opening, painted
1	6072	8" Swivel hook, 4" opening, painted
1	7124	Reel holder with two 5/8" diameter rods
8	62-U1112	12" deep plastic bin
2	62-UDR14	Set of 5 dividers for a 14" Shelf
2	77-U1048	Adjustable shelving door unit - 45" W - for 48" & 96" shelves
1	C20-GS	Straight steel partition with perforated window, no access
1	N4-RS48-3	Steel shelving unit for low roof van 14" D x 48" W x 44.5" H
1	N4-RS96-3	Steel shelving unit for low roof van 14" D x 96" W x 44.5" H
1	X50-B	Compact 2-drawer unit
1	X50-C	Compact 3-drawer unit





62-U1110, 62-U1112, 62-U1114

Plastic bins with a center divider Available in 10", 12" or 14" depths



62-U1212

2 Cross dividers for bin Fits all size bins



77-U1048

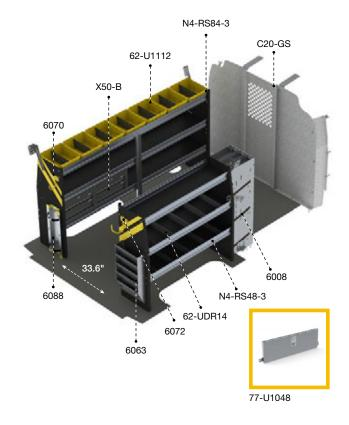
Adjustable shelving door unit 45" wide for a 48" or 96" shelf

# GSR-12 135" WHEELBASE



> Standard Roof

Qty	Part #	Description
1	6008	3 Tier refrigerant rack for large bottles
1	6063	Paper holder, extra deep, 5 slots
1	6070	6" Hook, 3" opening, painted
1	6072	8" Swivel hook, 4" opening, painted
1	6088	Large aluminum bottle holder, with two black nylon straps
7	62-U1112	12" deep plastic bin
2	62-UDR14	Set of 5 dividers for a 14" Shelf
1	77-U1048	Adjustable shelving door unit - 45" W - for 48" & 96" shelves
1	C20-GS	Straight steel partition with perforated window, no access
1	N4-RS48-3	Steel shelving unit for low roof van 14" D x 48" W x 44.5" H
1	N4-RS84-3	Steel shelving unit for low roof van 14" D x 84" W x 44.5" H
2	X50-B	Compact 2-drawer unit



# N4-RS96-3 C20-GS 62-U1112 X50-B 6008 N4-RS48-3 62-UDR14 6072 6063

# GSL-12 155" WHEELBASE





Qty	Part #	Description
1	6008	3 Tier refrigerant rack for large bottles
1	6063	Paper holder, extra deep, 5 slots
1	6070	6" Hook, 3" opening, painted
1	6072	8" Swivel hook, 4" opening, painted
1	6088	Large aluminum bottle holder, with two black nylon straps
8	62-U1112	12" deep plastic bin
2	62-UDR14	Set of 5 dividers for a 14" Shelf
1	77-U1048	Adjustable shelving door unit - 45" W - for 48" & 96" shelves
1	C20-GS	Straight steel partition with perforated window, no access
1	N4-RS48-3	Steel shelving unit for low roof van 14" D x 48" W x 44.5" H
1	N4-RS96-3	Steel shelving unit for low roof van 14" D x 96" W x 44.5" H
2	X50-B	Compact 2-drawer unit





62-UDR14

Set of 5 dividers for a 14" shelf



6088

Large aluminum bottle holder, with two black nylon straps



6008

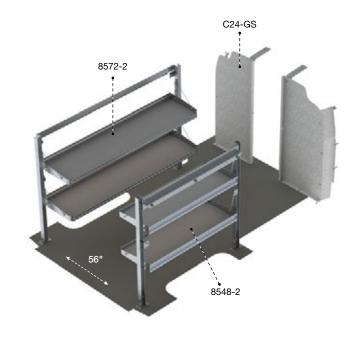
3 Tier refrigerant rack for large bottles

# GSR-19 135" WHEELBASE



> Standard Roof

Qty	Part #	Description
1	8548-2	Fold-away shelving unit, 2 levels, 18" D $\times$ 55" W $\times$ 53.5" H
1	8572-2	Fold-away shelving unit, 2 levels, 18" D × 79" W × 53.5" H
1	C24-GS	Straight walk through steel partition



# 84-7051 C24-GS 84-1848 84-3051 8548-2

# GSL-19 155" WHEELBASE



> Standard Roof

Qty	Part #	Description
2	84-1848	Fold-away shelf tray with gas shocks and hardware, 18" D × 48" W
1	84-3051	Mounting bar assembly, for fold-away shelving, 2"D × 51"W
1	84-7051	Post assembly for fold-away shelving, 2" D × 2" W × 51"H
2	8548-2	Fold-away shelving unit, 2 levels, 18" D × 55" W × 53.5" H
1	C24-GS	Straight walk through steel partition



# YOUR PERSONAL FLEX SPACE

# Our fold-away shelves are designed to give you the ultimate in cargo flexibility

- Flexible
- > Easy to use
- > Tough



# THE BENEFITS OF ALUMINUM

# Weight saving equipment reduces total cost of ownership



Optimize fuel economy by decreasing overall van mass



Reduce vehicule maintenance and repairs caused by weight overload



Increase payload without sacrificing quality – it's a benefit offered only by aluminum

Did you know that for every 100 lbs reduction, you increase fuel economy by 1%? www.fueleconomy.gov

# Ranger Design is the leader for aluminum upfits in North America

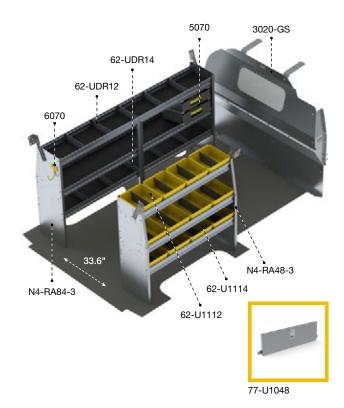


# GSR-27 135" WHEELBASE



> Standard Roof

Qty	Part #	Description
1	3020-GS	Countoured safety partition with tempered glass window
2	5070	Partskeeper carry case with holder
1	6070	6" Hook, 3" opening, painted
4	62-U1112	12" deep plastic bin
8	62-U1114	14" deep plastic bin
1	62-UDR12	Set of 5 dividers for a 12" Shelf
1	62-UDR14	Set of 5 dividers for a 14" Shelf
1	77-U1048	Adjustable shelving door unit - 45" W - for 48" & 96" shelves
1	N4-RA48-3	Aluminum shelving unit for low roof van 14" D x 48" W x 44.5" H
1	N4-RA84-3	Aluminum shelving unit for low roof van 14" D x 84" W x 44.5" H



62-UDR12 62-UDR12 6070 33.6 N4-RA48-3 62-U1114 62-U1112

77-U1048

# GSL-27 155" WHEELBASE



> Standard Roof

Qty	Part #	Description
1	3020-GS	Countoured safety partition with tempered glass window
1	5010	Partslider drawer 48" D
1	5020	Tool Drawer 48" D x 14" W x 16" H
1	5048	Top edge
2	5070	Partskeeper carry case with holder
1	6070	6" Hook, 3" opening, painted
4	62-U1112	12" deep plastic bin
8	62-U1114	14" deep plastic bin
1	62-UDR12	Set of 5 dividers for a 12" Shelf
1	62-UDR14	Set of 5 dividers for a 14" Shelf
1	77-U1048	Adjustable shelving door unit - 45" W - for 48" & 96" shelves
1	N4-RA48-3	Aluminum shelving unit for low roof van 14" D x 48" W x 44.5" H
1	N4-RA96-3	Aluminum shelving unit for low roof van 14" D x 96" W x 44.5" H



# AN ERGONOMIC SOLUTION TO STORAGE

# Ranger Design tool drawers offer:

- Accessibility
- Organization
- Security
- Lockable


**5020** Tool drawer mounted with a **5010** Partslider drawer and **5048** Top edge.




# LOOR

# **IT'S MORE THAN A FLOOR!**

With incorporated mounting tracks for easy install for most Ranger Design products.



**6540-GSR** Savana 135" Floor



**6540-GSX**Savana 155" Floor





# **ACCESSORIES**




6010

Two level adjustable bottle holder



6041

Locking cabinet



6050

Flettner vent, rotary design



6054

Hitch step, with hitch pin to fit a  $2" \times 2"$  hitch



6057

Can holder



6063

Paper holder, extra deep, 5 slots



## 6068

Hard hat holder, painted wire



### 6070

6" Hook, 3" opening, painted



### 6072

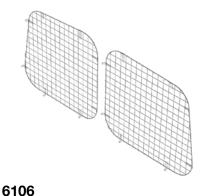
8" Swivel hook, 4" opening, painted



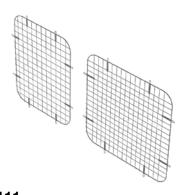
**6073**Large aluminum movable hook, 6.5" opening



**6082**Triangle kit with aluminum holder



Set of 2 rear window grills



**6111**Set of 2 side window grills



**62-U1110, 62-U1112, 62-U1114**10", 12" or 14" Deep plastic bin
All bins come with a center divider



**62-U1212**2 Cross dividers for bin Fits all size bins



**6252** Seat covers

# ENHANCE YOUR VEHICLE WITH CUSTOM SEAT COVERS

- > Machine wash and dryer safe
- > No interference with factory seat functions (heating, cooling or air bag)
- > Tight custom fit for each vehicle, guaranteed to stay in place
- > Puncture resistant to prevent seat damage



**7124**Reel holder with two 5/8" diameter rods

# LADDER RACKS



Access Pro, inside ladder carrier

Aluminum			
	<del>(</del> →	<b>₽</b>	Ħ
1050-FS	135", 155"	Standard	



Ladder rack accessory

Aluminum			
	<b>€</b>	<b>₹</b>	Ħ
1127	135", 155"	Standard	



Cargo rack

Aluminum			
	<del>~</del> >	<b>₽</b>	Ħ
1505-GS	135", 155"	Standard	
1505-GS3	135", 155"	Standard	



Standard ladder rack

Aluminum			
	<b>€</b> =>	<b>₹</b> >	Ħ
1510-FS	135", 155"	Standard	



Single clamp ladder rack

Aluminum			
	<del>~</del> >	<b>€</b> ±>	Ħ
1520-FS	135", 155"	Standard	32 ft



Combination ladder rack

Aluminum			
	<del>~</del> >	<u> </u>	Ħ
1525-FS	135", 155"	Standard	32 ft



Double clamp ladder rack

Aluminum			
	<del>~</del> >	<u>_</u> >	Ħ
1530-FS	135", 155"	Standard	32 ft

# Turn-Key Fleet Services



# **Ship Through or Local Installation Across North America for all Types of Cargo Vans**

We are pleased to offer efficient, personalized service and to answer all questions regarding:

### 1. Analysis

- > Cargo Needs Analysis
- > Custom 3D CAD Layouts
- Hands-on Equipment Demo

# 2. Testing

- > Test Fitting
- > Pilot Build and Review
- Optimize Package Based on Technician Feedback

# 3. Delivery

- Delivery, Production and Installation Planning and Scheduling
- > Vehicle Status Tracking

### 4. Service

- Dedicated Fleet Account Management Team
- > 350 Ranger Distributor Service Support Network
- > Live Customer Service





# **CUSTOMER SERVICE**

cs@rangerdesign.com 1-800-565-5321

rangerdesign.com

# THE PERFECT FIT

FOR YOUR TOUGHEST JOBS

