

UPFIT GUIDE





HELPING MOBILE TECHNICIANS WORK MORE EFFECTIVELY BY PROVIDING ORGANIZED STORAGE SOLUTIONS

AT RANGER DESIGN, WE BELIEVE MORE IS POSSIBLE.


We believe work vehicles and the technicians that drive them can become more organized, more efficient, more productive and more profitable. At Ranger Design we're committed to bringing you the products and services that make that possible.

More means helping you choose the right work van for your application, as well as giving you engineering support and expert advice to help design the most efficient work space in your new vehicle. More also means getting that new van outfitted and on the road faster, so you can start using it for the reason you bought it.

We're committed to bringing you more, because we believe more is possible.



HOW TO BUY





Over 350 Distributors Across the Continent

Buy Ranger Design Quickship service is available through your local distributor. rangerdesign.com/find-dealer

Lead Time Quickship orders placed with Ranger Design before 1PM EST, will ship from our factory in the next business day.



All products shown in this upfit guide are available on Quickship

LAYOUT GUIDES

HOW TO USE THE LAYOUT GUIDE

INSIDE ROOF HEIGHT

To determine the maximum shelf height that can be used in the van.

PARTITION DEPTH

This indicates the space taken up by our partition for this vehicle. Please note that this measurement is determined by the partition that encroaches the most. Some partitions may take up less space. Take note that this measurement may not necessarily be on the floor.

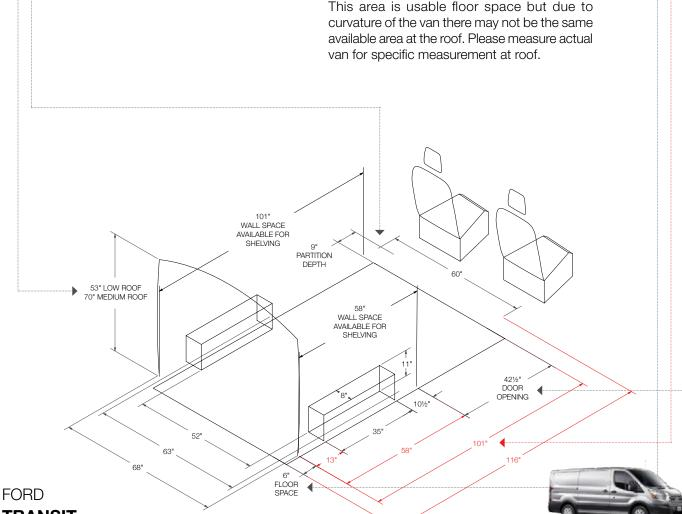
DOOR OPENING

To determine where shelving will land in relation to the door opening. Use this measurement to determine the space available for drawer units.

DIMENSIONS IN RED

These dimensions indicate unique measurements for each wheelbase. Use red dimensions to determine the exact wheelbase of your van.

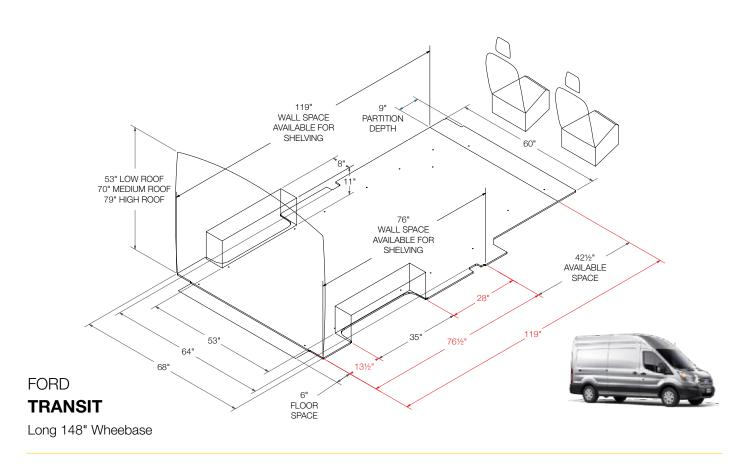
FLOOR SPACE

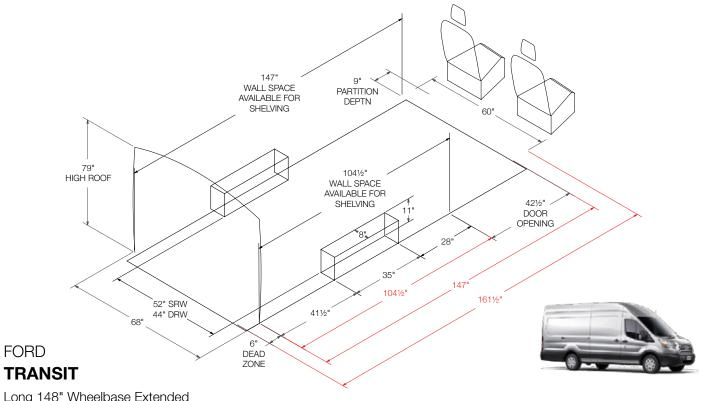


TRANSIT

Regular 130" Wheelbase

LAYOUT GUIDES





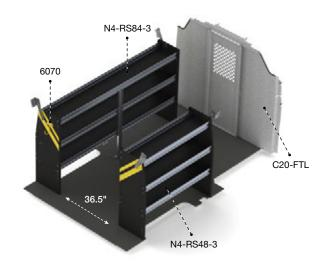
Long 148" Wheelbase Extended

CONTRACTOR

FTL-10 130" OR 148" WHEELBASE



Qty	Part #	Description
1	6070	6" Hook, 3" opening, painted
1	C20-FTL	Straight steel partition with perforated window, no access
1	N4-RS48-3	Steel shelving unit for low roof van, 14" D \times 48" W \times 44.5" H
1	N4-RS84-3	Steel shelving unit for low roof van, 14" $\text{D}\times84$ " $\text{W}\times44.5$ " H





FTR-10 130" WHEELBASE > Medium Roof



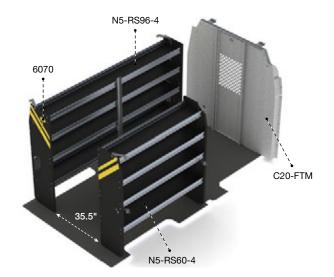
Qty	Part #	Description
1	6070	6" Hook, 3" opening, painted
1	C20-FTM	Straight steel partition with perforated window, no access
1	N5-RS48-4	Steel shelving unit for high roof van, $14"D \times 48"W \times 62"H$
1	N5-RS84-4	Steel shelving unit for high roof van, 14" D \times 84" W \times 62" H



> Medium Roof

Qty	Part #	Description
1	6070	6" Hook, 3" opening, painted
1	C20-FTM	Straight steel partition with perforated window, no access
1	N5-RS60-4	Steel shelving unit for high roof van, 14" $\text{D}\times60"$ W \times 62" H
1	N5-RS96-4	Steel shelving unit for high roof van, 14" $\text{D} \times 96$ " $\text{W} \times 62$ " H





CONTRACTOR





6070

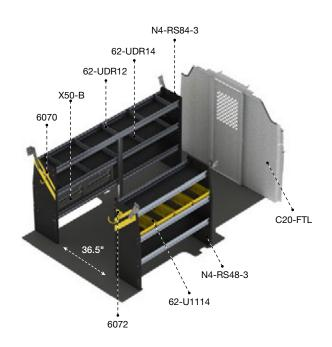
6" Hook, 3" opening, painted

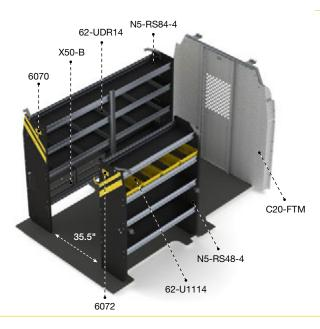


FTL-16 130" OR 148" WHEELBASE > Low Roof



Qty	Part #	Description
1	6070	6" Hook, 3" opening, painted
1	6072	8" Swivel hook, 4" opening, painted
4	62-U1114	14" Deep plastic bin
1	62-UDR12	Set of 5 dividers for a 12" shelf
1	62-UDR14	Set of 5 dividers for a 14" shelf
1	C20-FTL	Straight steel partition with perforated window, no access
1	N4-RS48-3	Steel shelving unit for low roof van, 14" D \times 48" W \times 44.5" H
1	N4-RS84-3	Steel shelving unit for low roof van, 14" D \times 84" W \times 44.5" H
2	Х50-В	Compact 2-drawer unit





FTR-16 130" WHEELBASE



> Medium Roof

Qty	Part #	Description
1	6070	6" Hook, 3" opening, painted
1	6072	8" Swivel hook, 4" opening, painted
4	62-U1114	14" Deep plastic bin
2	62-UDR14	Set of 5 dividers for a 14" shelf
1	C20-FTM	Straight steel partition with perforated window, no access
1	N5-RS48-4	Steel shelving unit for low roof van, 14" D \times 48" W \times 62" H
1	N5-RS84-4	Steel shelving unit for low roof van, 14" D \times 84" W \times 62" H
2	Х50-В	Compact 2-drawer unit



> Medium Roof

Qty	Part #	Description
1	6070	6" Hook, 3" opening, painted
1	6072	8" Swivel hook, 4" opening, painted
5	62-U1114	14" Deep plastic bin
2	62-UDR14	Set of 5 dividers for a 14" shelf
1	C20-FTM	Straight steel partition with perforated window, no access
1	N5-RS60-4	Steel shelving unit for high roof van, 14" D \times 60" W \times 62" H
1	N5-RS96-4	Steel shelving unit for high roof van, 14" D \times 96" W \times 62" H
2	Х50-В	Compact 2-drawer unit





SERVICE

SERVICE



*For High Roof 148" & 148" Extended



6072 8" Swivel hook, 4" opening, painted



X50-B 2 Drawer cabinet



62-U1114 14" Deep plastic bin with a center divider

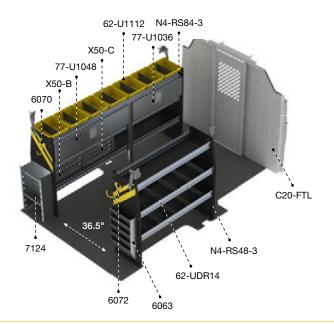
FOR MORE ACCESSORIES, SEE PAGE 20.

ELECTRICAL

FTL-11 130" OR 148" WHEELBASE

> Low Roof

Qty	Part #	Description
1	6063	Paper holder, extra deep, 5 slots
1	6070	6" Hook, 3" opening, painted
1	6072	8" Swivel hook, 4" opening, painted
7	62-U1112	12" Deep plastic bin
2	62-UDR14	Set of 5 dividers for a 14" shelf
1	7124	Reel holder with two 5/8" diameter rods
1	77-U1036	Adjustable shelving door unit - 33" W - for 36" and 72" shelves
1	77-U1048	Adjustable shelving door unit - 45" W - for 48" and 96" shelves
1	C20-FTL	Straight steel partition with perforated window, no access
1	N4-RS48-3	Steel shelving unit for low roof van, 14" D \times 48" W \times 44.5" H
1	N4-RS84-3	Steel shelving unit for low roof van, 14" D \times 84" W \times 44.5" H
1	Х50-В	Compact 2-drawer unit
1	X50-C	Compact 3-drawer unit

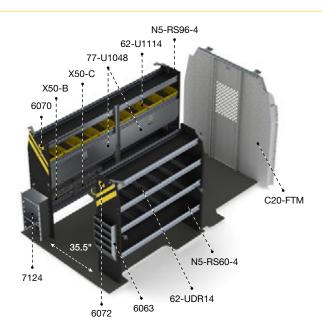




FTR-11
130" WHEELBASE
Medium Roof



Qty	Part #	Description
1	6063	Paper holder, extra deep, 5 slots
1	6070	6" Hook, 3" opening, painted
1	6072	8" Swivel hook, 4" opening, painted
7	62-U1114	14" Deep plastic bin
2	62-UDR14	Set of 5 dividers for a 14" shelf
1	7124	Reel holder with two 5/8" diameter rods
1	77-U1036	Adjustable shelving door unit - 33" W - for 36" and 72" shelves
1	77-U1048	Adjustable shelving door unit - 45" W - for 48" and 96" shelves
1	C20-FTM	Straight steel partition with perforated window, no access
1	N5-RS48-4	Steel shelving unit for high roof van, 14" D \times 48" W \times 62" H
1	N5-RS84-4	Steel shelving unit for high roof van, 14" D \times 84" W \times 62" H
1	Х50-В	Compact 2-drawer unit
1	X50-C	Compact 3-drawer unit



FTM-11 148" WHEELBASE

Medium Roof

Medium Roof	
-------------	--

Qty	Part #	Description
1	6063	Paper holder, extra deep, 5 slots
1	6070	6" Hook, 3" opening, painted
1	6072	8" Swivel hook, 4" opening, painted
8	62-U1114	14" Deep plastic bin
2	62-UDR14	Set of 5 dividers for a 14" shelf
1	7124	Reel holder with two 5/8" diameter rods
2	77-U1048	Adjustable shelving door unit - 45" W - for 48" and 96" shelves
1	C20-FTM	Straight steel partition with perforated window, no access
1	N5-RS60-4	Steel shelving unit for high roof van, 14" D \times 60" W \times 62" H
1	N5-RS96-4	Steel shelving unit for high roof van, $14"D \times 96"W \times 62"H$
1	Х50-В	Compact 2-drawer unit
1	X50-C	Compact 3-drawer unit



ELECTRICAL





FTH-11

FTH-11 Package* is identical to FTM-11 Package with the exception of the partition which changes to C20-FTH

ELECTRICAL

*For High Roof 148" & 148" Extended



62-U1110, 62-U1112, 62-U1114

Plastic bins with a center divider Available in 10", 12" or 14" depths



62-U1212 2 Cross dividers for bin Fits all size bins



77-U1042 Adjustable shelving door unit 39" wide for a 84" shelf

FOR MORE ACCESSORIES, SEE PAGE 20.

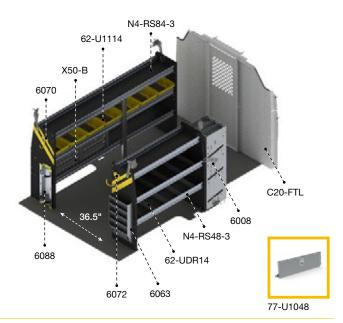
HVAC

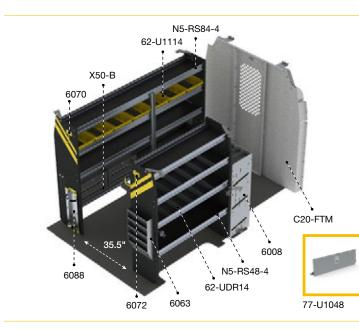
FTL-12

130" OR 148" WHEELBASE

> Low Roof

Qty	Part #	Description
1	6008	3 Tier refrigerant rack for large bottles
1	6063	Paper holder, extra deep, 5 slots
1	6070	6" Hook, 3" opening, painted
1	6072	8" Swivel hook, 4" opening, painted
1	6088	Large aluminum bottle holder, with two black nylon straps
7	62-U1114	14" Deep plastic bin
2	62-UDR14	Set of 5 dividers for a 14" shelf
1	77-U1048	Adjustable shelving door unit - 45" W - for 48" & 96" shelves
1	C20-FTL	Straight steel partition with perforated window, no access
1	N4-RS48-3	Steel shelving unit for low roof van, 14" D \times 48" W \times 44.5" H
1	N4-RS84-3	Steel shelving unit for low roof van, 14" $\text{D}\times$ 84" $\text{W}\times$ 44.5" H
2	X50-B	Compact 2-drawer unit











Qty	Part #	Description	
1	6008	3 Tier refrigerant rack for large bottles	
1	6063	Paper holder, extra deep, 5 slots	
1	6070	6" Hook, 3" opening, painted	
1	6072	8" Swivel hook, 4" opening, painted	
1	6088	Large aluminum bottle holder, with two black nylon straps	
7	62-U1114	14" Deep plastic bin	
2	62-UDR14	Set of 5 dividers for a 14" shelf	
1	77-U1048	Adjustable shelving door unit - 45" W - for 48" & 96" shelves	
1	C20-FTM	Straight steel partition with perforated window, no access	
1	N5-RS48-4	Steel shelving unit for high roof van, 14" D \times 48" W \times 62"H	
1	N5-RS84-4	Steel shelving unit for high roof van, 14" D \times 84" W \times 62" H	
2	Х50-В	Compact 2-drawer unit	

FTM-12 148" WHEELBASE

Medium Roof

Qty	Part #	Description	
1	6008	3 Tier refrigerant rack for large bottles	
1	6063	Paper holder, extra deep, 5 slots	
1	6070	6" Hook, 3" opening, painted	
1	6072	8" Swivel hook, 4" opening, painted	
1	6088	Large aluminum bottle holder, with two black nylon straps	
8	62-U1114	14" Deep plastic bin	
2	62-UDR14	Set of 5 dividers for a 14" shelf	
1	77-U1060	Adjustable shelving door unit - 57" W - for 60" shelves	
1	C20-FTM	Straight steel partition with perforated window, no access	
1	N5-RS60-4	Steel shelving unit for high roof van, 14" D \times 60" W \times 62" H	
1	N5-RS96-4	Steel shelving unit for high roof van, 14" D \times 96" W \times 62" H	
2	Х50-В	Compact 2-drawer unit	





HVAC



FTH-12

FTH-12 Package* is identical to FTM-12 Package with the exception of the partition which changes to C20-FTH

*For High Roof 148" & 148" Extended



62-UDR14

Set of 5 dividers for a 14" shelf



6088

Large aluminum bottle holder, with two black nylon straps



6008

3 Tier refrigerant rack for large bottles

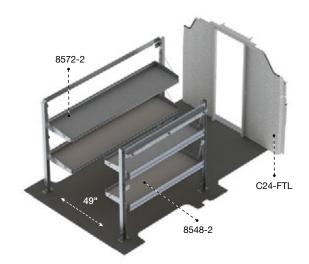
HVAC

DELIVERY





Qty	Part #	Description
1	8548-2	Fold-away shelving unit, 2 levels, $18"D \times 55"W \times 53.5"H$
1	8572-2	Fold-away shelving unit, 2 levels, $18"D \times 79"W \times 53.5"H$
1	C24-FTL	Straight walk through steel partition







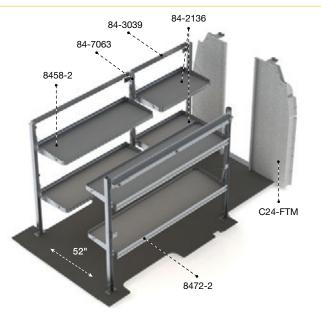


Qty	Part #	Description
2	84-2136	Fold-away shelf tray with gas shocks and hardware 21" D \times 36" W
1	84-3039	Mounting bar assembly, 36", Fold-Away
2	8448-2	Fold-away shelving unit, 2 levels, $21"D \times 55"W \times 63.5"H$
1	84-7063	Post assembly for fold-away shelving, 63.5" H
1	C24-FTM	Straight walk through steel partition



Qty	Part #	Description
2	84-2136	Fold-away shelf tray with gas shocks and hardware 21" D \times 36" W
1	84-3039	Mounting bar assembly, 36", Fold-Away
1	8458-2	Fold-away shelving unit, 2 levels, 21" D \times 65" W \times 63.5" H
1	84-7063	Post assembly for fold-away shelving, 63.5" H
1	8472-2	Fold-away shelving unit, 2 levels, $21"D \times 79"W \times 63.5"H$
1	C24-FTM	Straight walk through steel partition





DELIVERY



*For High Roof 148" & 148" Extended

YOUR PERSONAL

Our fold-away shelves are designed to give you the ultimate in cargo flexibility

- > Flexible
- > Easy to use
- > Tough



ALUMINUM

THE BENEFITS OF

Weight saving equipment reduces total cost of ownership



Optimize fuel economy by decreasing overall van mass



Reduce vehicule maintenance and repairs caused by weight overload



Increase payload without sacrificing quality – it's a benefit offered only by aluminum

Did you know that for every 100 lbs reduction, you increase fuel economy by 1%? www.fueleconomy.gov

Ranger Design is the leader for aluminum upfits in North America



ALUMINUM

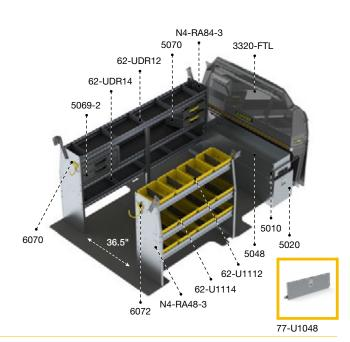
ALUMINUM

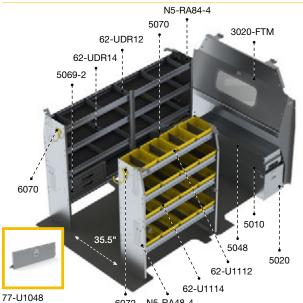
FTL-27 130" OR 148" WHEELBASE



> Low	Roof
-------	------

Qty	Part #	Description
1	3320-FTL	Max View contoured safety partition
1	5010	Partslider 48" D
1	5020	Tool drawer 48" D × 14" W × 16" H
1	5048	Top edge
1	5069-2	2 Drawer cabinet
2	5070	Partskeeper carry case with holder
1	6070	6" Hook, 3" opening, painted
1	6072	8" Swivel hook, 4" opening, painted
4	62-U1112	12" Deep plastic bin
8	62-U1114	14" Deep plastic bin
1	62-UDR12	Set of 5 dividers for a 12" shelf
1	62-UDR14	Set of 5 dividers for a 14" shelf
1	77-U1048	Adjustable shelving door unit - 45" W - for 48" & 96" shelves
1	N4-RA48-3	Aluminum shelving unit for low roof van, 14" D \times 48" W \times 44.5" H
1	N4-RA84-3	Aluminum shelving unit for low roof van, 14" D \times 84" W \times 44.5" H





6072 N5-RA48-4

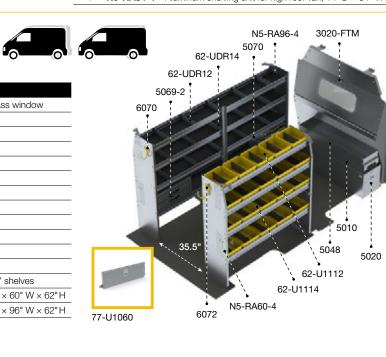
FTM-27 148" WHEELBASE

> Medium Roof

Qty	Part #	Description	
1	3020-FTM	Countoured safety partition with tempered glass window	
1	5010	Partslider 48" D	
1	5020	Tool drawer 48" D × 14" W × 16" H	
1	5048	Top edge	
1	5069-2	2 Drawer cabinet	
2	5070	Partskeeper cabinets	
1	6070	6" Hook, 3" opening, painted	
1	6072	8" Swivel hook, 4" opening, painted	
5	62-U1112	12" Deep plastic bin	
15	62-U1114	14" Deep plastic bin	
1	62-UDR12	Set of 5 dividers for a 12" shelf	
2	62-UDR14	Set of 5 dividers for a 14" shelf	
1	77-U1060	Adjustable shelving door unit - 57" W - for 60" shelves	
1	N5-RA60-4	Aluminum shelving unit for high roof van, 14" D \times 60" W \times 62" H	
1	N5-RA96-4	Aluminum shelving unit for high roof van, $14"D \times 96"W \times 62"H$	



Qty	Part #	Description
1	3020-FTM	Countoured safety partition with tempered glass window
1	5010	Partslider 48" D
1	5020	Tool drawer 48" D × 14" W × 16" H
1	5048	Top edge
1	5069-2	2 Drawer cabinet
2	5070	Partskeeper carry case with holder
1	6070	6" Hook, 3" opening, painted
1	6072	8" Swivel hook, 4" opening, painted
4	62-U1112	12" Deep plastic bin
12	62-U1114	14" Deep plastic bin
1	62-UDR12	Set of 5 dividers for a 12" shelf
2	62-UDR14	Set of 5 dividers for a 14" shelf
1	77-U1048	Adjustable shelving door unit - 45" W - for 48" & 96" shelves
1	N5-RA48-4	Aluminum shelving unit for high roof van, 14" D × 48" W × 62" H
1	N5-RA84-4	Aluminum shelving unit for high roof van, 14" $D \times 84$ " $W \times 62$ " H





AN ERGONOMIC SOLUTION TO STORAGE

Ranger Design tool drawers offer:

- > Accessibility
- > Organization
- > Security
- Lockable

5020 Tool drawer mounted with a **5010** Partslider drawer and **5048** Top edge.



3020-FTH


which changes to 3020-FTH


*For High Roof 148" & 148" Extended


FLOOR

IT'S MORE THAN A FLOOR!

With incorporated mounting tracks for easy install for most Ranger Design products.







6540-FTS Ford Transit 130" Floor

6540-FTL Ford Transit 148" Floor

6540-FTX Ford Transit 148" Ext



Impact and puncture resistant floors Preserve the cargo van interior

ACCESSORIES



5070

Partskeeper carry case with holder, universal




6010

Two level adjustable bottle holder



6041 Locking cabinet

NEW!



6050 Flettner vent, rotary design



ACCESSORIES



6057 Can holder



Paper holder, extra deep, 5 slots

6063



6068 Hard hat holder, painted wire

ACCESSORIES




6073

Large aluminum movable hook, 6.5" opening



6121 Set of 2 rear window grills for medium and high roof



6123

Window grill, passenger side sliding door



62-U1110, 62-U1112, 62-U1114

10", 12" or 14" Deep plastic bin All bins come with a center divider



62-U1212

2 Cross dividers for plastic bins Fits all size bins



62-UDR10, 62-UDR12, 62-UDR14

Set of 5 dividers for a 10", 12" or 14" shelf



7124 Reel holder with two 5/8" diameter rods



6255 Seat covers

ENHANCE YOUR VEHICLE WITH CUSTOM SEAT COVERS

- > Machine wash and dryer safe
- > No interference with factory seat functions (heating, cooling or air bag)
- Tight custom fit for each vehicle, guaranteed to stay in place
- > Puncture resistant to prevent seat damage

LADDER RACKS



Ford Transit

Cargo rack

Aluminum			
	ر ب	5	Ħ
1505-FTR	130"	Low, Medium	



Ford Transit

Cargo rack

Aluminum			
	<u>د</u> ت	ر آ ک	Ħ
1505-FTR3	130"	Low, Medium	
1505-FTL3	148", 148" Ext	Low, Medium, High	



Ford Transit

Double clamp ladder rack

Aluminum				
	<u>ج</u> ے	ر تی	目	
1530-FTR	130"	Low, Medium	32 ft	
1530-FTL	148", 148" Ext	Low, Medium, High	32 ft	



Ford Transit

Max Rack, Single side ladder rack

Aluminum	

	5	হ হ	Ħ
1820-FTR	130"	Low, Medium	24 ft
1820-FTL	148", 148" Ext	Low, Medium, High	32 ft



Ford Transit

Max rack, Double side ladder rack

Aluminum			
	ح⇒	বে‡৯	Ħ
1830-FTR	130"	Low, Medium	24 ft
1830-FTL	148", 148" Ext	Low, Medium, High	32 ft



LADDER RACKS



Turn-Key Fleet Services



Ship Through or Local Installation Across North America for all Types of Cargo Vans

We are pleased to offer efficient, personalized service and to answer all questions regarding:

1. Analysis

- > Cargo Needs Analysis
- Custom 3D CAD Layouts
- Hands-on Equipment Demo

2. Testing

- > Test Fitting
- > Pilot Build and Review
- Optimize Package Based on Technician Feedback

3. Delivery

- Delivery, Production and Installation Planning and Scheduling
- > Vehicle Status Tracking

4. Service

- Dedicated Fleet Account Management Team
- 350 Ranger Distributor Service Support Network
- > Live Customer Service

When you want the perfect upfit solution for your work vehicle, turn to Ranger Design. Tested for toughness, Ranger Design's shelving and upfits will take whatever abuse you can dish out. Their unsurpassed craftsmanship, combined with ideal fit and finish, provide a quiet ride with no rattles.



CUSTOMER SERVICE cs@rangerdesign.com 1-800-565-5321

rangerdesign.com

THE PERFECT FIT FOR YOUR TOUGHEST JOBS

• [

